≓⊨ CEPSA

POSITIVE MOTION

THE 2030 STRATEGY FOR A NEW CEPSA



Disclaimer

This presentation has been prepared by Compañía Española de Petróleos, S.A. (the "Company") solely for information purposes and may contain forward-looking statements and information relating to the Company or its subsidiaries and joint venture companies (together, the "Group").

Forward-looking statements are statements that are not historical facts and may be identified by words such as "believes", "expects", "anticipates", "intends", "estimates", "will", "may", "continues", "should" and similar expressions. These forward-looking statements reflect, at the time made, the Company's beliefs, intentions and current expectations concerning, among other things, the Company's or the Group's results of operations, financial condition, liquidity, prospects, growth and strategies. Forward-looking statements include statements regarding objectives, goals, strategies, outlook and growth prospects; future plans, events or performance and potential for future growth; liquidity, capital resources and capital expenditures; economic outlook and industry trends; developments of the Company's or any other member of the Group's markets; the impact of regulatory initiatives; and the strength of the Company's or any other member of the Group's competitors. Forward-looking statements are not guarantees of future performance and such risks, uncertainties, contingencies and depend on circumstances that may or may not occur in the future. Forward-looking statements are not guarantees of future performance and such risks, uncertainties, contingencies and other important factors could cause the actual results of operations, financial condition and liquidity of the Company and its affiliates or the industry to differ materially from those results expressed or implied in this document or the presentation by such forward looking statements. No representation is made that any of these forward-looking statements or forecasts will nor may be construed as a profit forecast.

All information in this presentation is subject to updating, revision, verification, correction, completion, amendment and may change materially and without notice. The information contained in this presentation should be considered in the context of the circumstances prevailing at the time and the presentation does not purport to be comprehensive and has not been independently verified. Except as required by law, the Company does not assume any obligation to publicly update the information contained herein to reflect material developments which may occur after the date hereof, including changes in its business, business development strategy or any other unexpected circumstance.

Certain financial and statistical information contained in this presentation is subject to rounding adjustments. Accordingly, any discrepancies between the totals and the sums of the amounts listed are due to rounding. The information included in this presentation has not been subject to a financial audit and includes alternative performance measures ("APMs"), which have not been prepared in accordance with IFRS, and which should be viewed as complementary to, rather than a substitute for, IFRS financial information. Such APMs are non-IFRS financial measures and have not been audited or reviewed and are not recognized measures of financial performance or liquidity under IFRS but are used by management to monitor the underlying performance of the business, operations and financial condition of the Group.

This document may contain summarized, non-audited or non-IFRS financial information. The information contained herein should be considered in conjunction with other public information regarding the Company that is available.

This presentation is for the exclusive use of the recipient and shall not be copied, reproduced or distributed (in whole or in part) or disclosed by recipients to any other person nor should any other person act on it. While the presentation has been prepared in good faith, no representation nor warranty, express or implied, is or will be made and no responsibility or liability is or will be accepted by the Company or any of its subsidiaries or their respective advisers as to or in relation to the accuracy or completeness of the presentation or any other written or oral information made available to any recipient, or its advisers and any such liability is expressly disclaimed.

The information contained herein and any information provided at the presentation does not constitute or form a part of, and should not be construed as, an offer for sale or subscription of or solicitation or invitation of any offer to subscribe for or purchase any securities of the Company or any other member of the Group in any jurisdiction and none of this document, anything contained herein and any information provided at the presentation shall form the basis of any investment activity or any offer or commitment whatsoever.

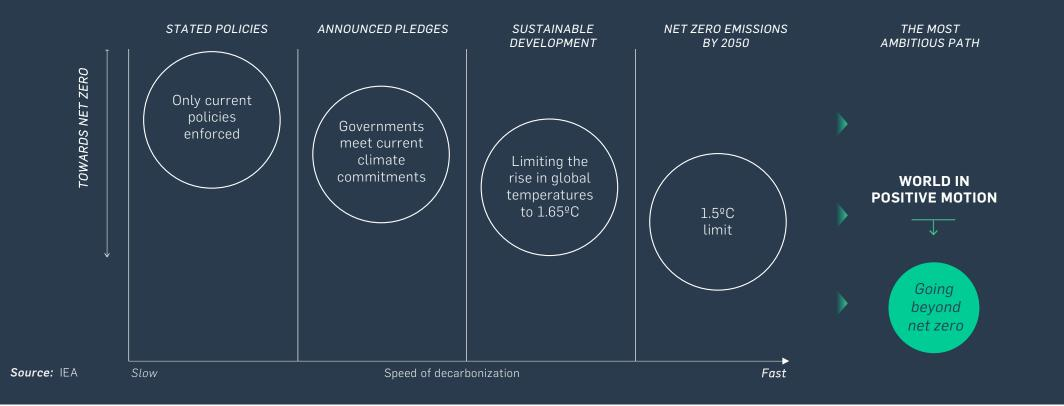


World citizens engage on climate change

EU fit for 55 Financial community focusing on ESG Digital drives fast and efficient innovation

Energy Security concerns in Europe

HE CEPSA Urgent action to go beyond net zero



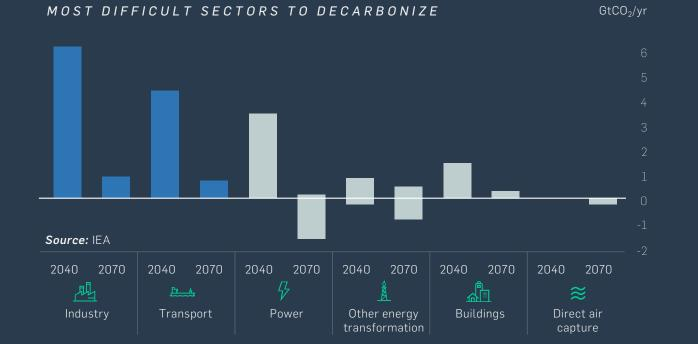
P.3 of 30

≒⊨ CEPSA

Green molecules are needed for the most difficult to decarbonize sectors

Green molecules are the best solution for:

- Heavy industry
- Heavy transport
- Marine transport
- Aviation



P.4 of 30



Once in a lifetime transformation opportunity for Cepsa

Ideal size: large enough to matter, small enough to change fast

- Strong base in Spain, cheapest clean electrons in EU
- Extensive customer base
- High quality assets with strong integration potential
- Deep technical expertise & talented people
- Gateway to Europe for new energies





Three successful businesses



Transform energy business to profitable energy transition leader Maximize value from growing chemicals and long life E&P business P.6 of 30



POSITIVE MOTION

Go beyond net zero to net positive, enabling customers and society to move in the right direction

LEAD IN SUSTAINABLE MOBILITY AND ENERGY TO CREATE VALUE AND A BRIGHTER FUTURE FOR ALL

P.7 of 30

≠ CEPSR

Strong carbon commitments to address climate change

Scope 1 & 2

emissions reduction by 2030 vs 2019 and becoming Net Zero before 2050

Scope 3

carbon intensity index reduction by 2030 based on products sold vs 2019 and becoming Net Zero before 2050

P.8 of 30

≠ CEPSA

Integrated ESG approach delivers results

Corporate priority and strong governance & policies



Prioritized SDGs

15-25%

ESG-linked remuneration at C-level

Sustainable Transformation

ESG criteria as a fundamental part of investment decisions

Impulse new energy transition technologies

New sustainable products for our customers

Top rated in industry



S&P Global



Climate & Water

In the O&G sector

1st Q by S&P Corporate Sustainability Assessment

P.9 of 30

A-Leadership category



Leading Energy company for diversity in Spain



Top Employer For 7th year in a row




Among leaders in the energy sector



P.10 of 30

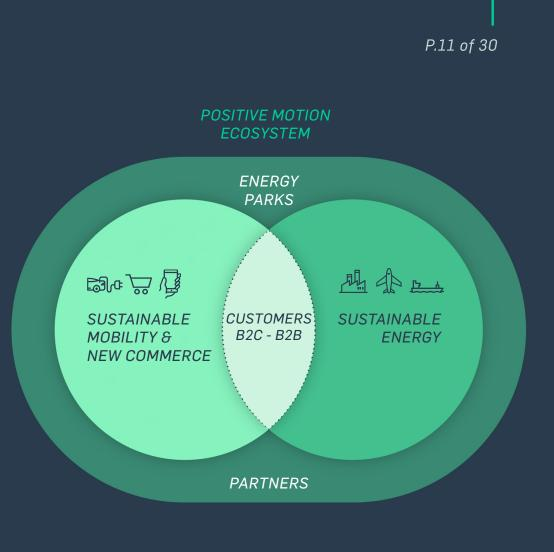
This decade we will transform our energy business





CEPSA POSITIVE MOTION:

A sustainable ecosystem providing solutions for our customers





Sustainable Mobility & New commerce





P.13 of 30

Drive customer mobility and road transport decarbonization





Build leading, ultra-fast, on-the-go charging network

20 ultra-fast chargers installed / week

Minimum of 1 every 200 km on key inter-city corridors



Build the largest e-mobility ecosystem in Spain and Portugal

Give Cepsa and Endesa customers 360[°] charging offer from home to ultra-fast on-the-go



Foster hydrogen commercial road transport demand

Hydrogen stations for all key road transport corridors connecting Spain to Europe 1 hydrogen refuelling site every 300 km by 2030



Mobility-as-aservice

Offer customers end-toend decarbonization solutions

≒ CEPSA

Transform our stations into digitally enabled ultra-convenience and food destinations

Offer the best-in-class customer experience at our 1800 sites converted into convenience and food destinations

Partner with leading quick commerce and fresh food players to cater for customer needs on and beyond sites

Build a network of sustainable car wash stations across Spain and Portugal

Non fuel EBITDA x5 by 2030



P.14 of 30



Harvest the full power of digital to offer a seamless customer experien



Harness data with a modern IoT architecture

Digital first loyalty program, x 4 loyal customers by 2030

\sim

Data Driven culture supported by Advanced Analytics



x5 data points collected per day at service stations by 2026 up to 500M

Cè

50% of mobility & new commerce growth in EBITDA enabled by Digital and Advanced Analytics

P.15 of 30







≠ CEPSA



Spain is well placed to take a leading role in hydrogen

Our Energy Parks are in Andalusia, a location offering many strategic advantages for green hydrogen production

Highly competitive: One of the lowest renewables LCOE across Europe

Strong network for potential hydrogen off-takers

Andalusia represents 40% of Spain's consumption in hydrogen Favourable location to unlock hydrogen import and export to Europe Spanish government is accelerating the implementation of green hydrogen. GVT Target: 4GW electrolyser capacity

רביך CEPSA





Offering a full range of solutions to our customers in industry, road transport and maritime

Decarbonizing our own hydrogen consumption

We will lead the green hydrogen production in Spain and Portugal with 2GW production equivalent capacity by 2030

By 2030, 70% will be dedicated to the decarbonization of our customers Key player in the import and export of hydrogen from ME, Africa to Europe

Cepsa is currently one of the main producers of hydrogen in Spain with a consumption of ca 150 ktpa for our own operations









Leading biofuels producer in Spain and Portugal with 2.5 million tons by 2030

Serve customers in transportation sector - road, maritime and aviation



Leaders in SAF by 2030 with 0.8 Mt per year

1/3 of total European regulation quantity required



Nearly a century's experience managing liquid molecules

High capacity to adapt to different technological changes

We have a 35% share of the Aviation market in Spain and have long standing strategic partnerships with major airlines like Iberia





P.20 of 30

CEPSA

Transforming traditional refineries into diversified Energy Parks

Strategically located in Southern Europe next to key ports. Geographical proximity to key markets and large industrial customers

Delivering cash flows to enable energy transition strategy

Using IoT combined with advanced analytics of industrial sites to optimize production processes

Excellent ecosystem and logistics



++ CEPSA

P.22 of 30

Ambitious solar and wind portfolio dedicated to internal consumption

Will supply green energy for e-mobility, for the production of green hydrogen and our own use

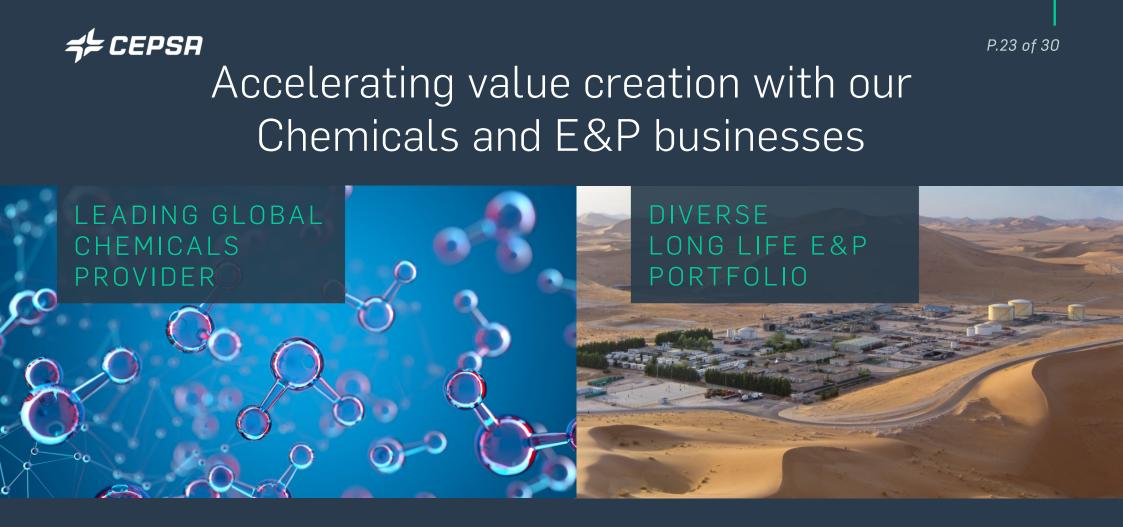
7GW renewable energy projects pipeline (solar and wind) by 2030

Representing around 15% of solar energy production in Spain

1.5GW already achieved grid connection







Greater autonomy allows for focus and fit-for-purpose processes to unlock value TEPSA

Extend our leadership in a transforming chemicals industry

Go green: Shift all our products in 3 innovation stages:

Get fit: By 2026, 3x EBITDA vs 2019 - halfway there already

Grow: Continue capacity expansion and partnerships

- 1st Use renewable feedstocks
- 2nd Lower carbon products
- **3**rd Use feedstocks from waste

Target up to 30% volume sales by 2026

P.24 of 30

GLOBAL LEADERSHIP:



Key ingredient in laundry surfactants

#2in PHENOL

Building block for all key engineering plastics



P.25 of 30

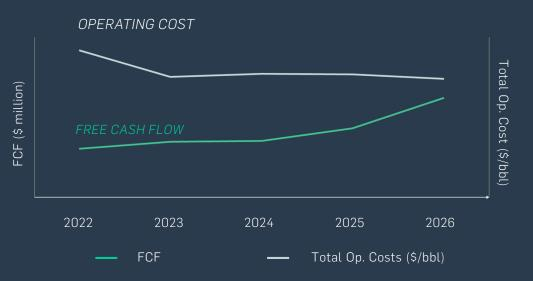
Resilient long-life E&P business

Optimize upstream performance and contribution to carbon intensity reduction

Focus on low-cost, low-carbon barrels* Commitment to the World Bank's Zero Routine Flaring by 2030 initiative

Strong technical team

Attractive investment options in producing fields and world class exploration opportunities



*Cepsa EP ranked top quartile in IOGP Scope 1 GHG Intensity metric.

Free cash flow growth

₩ CEPSA

Creating value for credit & shareholders

Robust cash flow generation

Self-financed and growing FCF profile

Strong balance sheet

Investment grade profile

Clear capital allocation strategy


P.26 of 30

>15% average new projects IRR



Our Investment over the decade 7-8 Billion euros

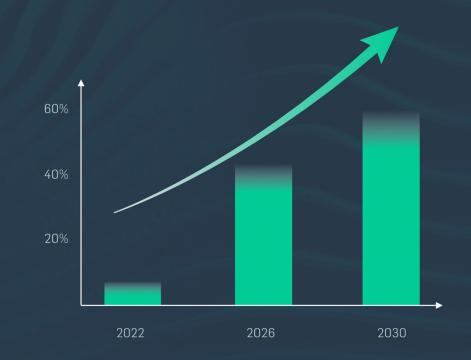
More than **60%** sustainable



CEPSA IN POSITIVE MOTION Majority of EBITDA sustainable before 2030

P.28 of 30

Sustainable EBITDA growth





P.29 of 30

THE NEW CEPSA

Will go beyond net zero

Will enable customers and society to move in the right direction

Will be a leader in sustainable mobility and energy to create a brighter future for all



P.30 of 30

WELCOME TO POSITIVE MOTION